

FACTFILE ITALIAN GP #14



ITALY | Monza

Friday 31st August 2018

Free Practice 1 Free Practice 2

11:00 - 12:30 15:00 - 16:30 Saturday 1st September 2018

12:00 - 13:00 Free Practice 3 Qualifying 15:00

Sunday 2nd September 2018

Race Start 15:10

TRACK STATS



5.793 CIRCUIT LENGTH (KM)

53

NUMBER OF LAPS

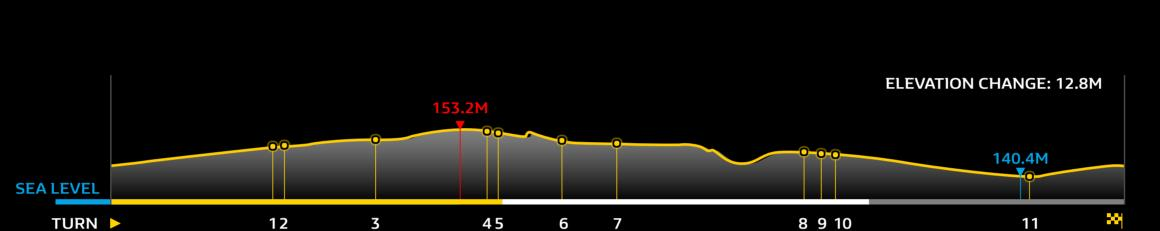
1:21.0465

LAP RECORD **RUBENS BARRICHELLO (2004)**

CIARON'S TRACK NOTES

This is a low downforce circuit with high top speeds and it is common to see the cars sliding around early in the weekend as the drivers become accustomed to the low downforce and heavy braking into the first two chicanes. Braking into the first corner is a critical point of the qualifying lap front tyre warm-up is often tricky on the out lap as the long straights allow them to cool, and it is hard for the driver to judge how good the front grip will be when he starts braking. Apart from the two slow chicanes the corners are fast and the high average speed of the lap makes this the shortest race of the year.







1:23.080

IDEAL LAP (2017 RACE PERFORMANCE)



3.6 HIGHEST G-FORCE AT TURN 10 FOR 0.7 SECONDS



50 GEAR CHANGES PER LAP



340 TOP SPEED (KPH)





0.2025 NICO RECORDED HIS QUICKEST **REACTION TIME OF THE**

SEASON IN MONZA LAST YEAR

NO. OF OVERTAKES (2017)

SERIES SPEED COMPARISON

F1

F2

1'19.525s (262.209 KPH)

1'30.007s (231.702 KPH) 1'36.933s (215.814 KPH)

GP3 FR2.0

1'47.978s (193.139 KPH)

STRATEGY

TYRE SELECTION

SUPERHARD ORANGE


HARD



CAR SET-UP

GEAR SPEED G-FORCE













SAFETY CAR **PROBABILITY**



LAPS RUN BEHIND THE SAFETY CAR



419m PIT LANE LENGTH (AVERAGE = 367M)



23.725s PIT STOP DURATION (FASTEST AT GP IN 2017)



WINNERS FROM POLE



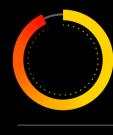
WET RACE

TELEMETRY

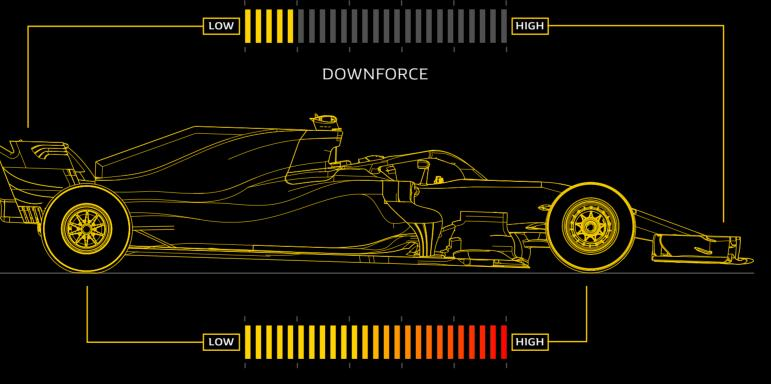
(2018 AVERAGE: 0.35SEC/10KG)

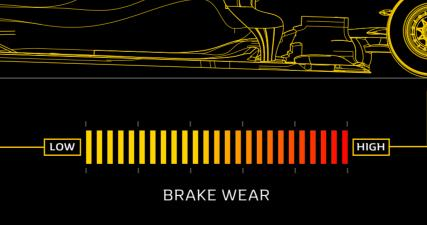



1.98 KG/LAP **FUEL CONSUMPTION** (2018 AVERAGE: 1.78KG/LAP)



FULL THROTTLE (2018 AVERAGE: 61% OF LAP)







HISTORY

RENAULT IN ITALY (As a Constructor and Engine Supplier)

149 **STARTS**

FASTEST LAPS

8 WINS

77 18 **PODIUMS POLES**

306

TOTAL POINTS

LAST SEASON'S TEAM RESULT

14TH QUALIFICATION: NICO HÜLKENBERG

17TH

6

QUALIFICATION: JOLYON PALMER

13TH

RACE: NICO HÜLKENBERG

DNF

RACE: JOLYON PALMER



NICO HÜLKENBERG IN ITALY

7 23 **STARTS POINTS**

3.28

AVERAGE POINTS (F1 CAREER AVERAGE: 3)

5,735 TOTAL KM

990

TOTAL LAPS

2,120 RACED KM

366 RACED LAPS

+7

1:26.131

FASTEST LAP (2017) **POSITIONS GAINED (2017)**

1:22.836

FASTEST QUALIFYING (2016)

70TH

77TH

AVERAGE FINISH

AVERAGE QUALIFYING



CARLOS SAINZ IN ITALY

M 0 **STARTS** POINTS

0

AVERAGE POINTS (F1 CAREER AVERAGE: 1.96)

2,294

396 **TOTAL LAPS**

904

TOTAL KM

156 RACED KM RACED LAPS

+7 **POSITIONS GAINED (2017)**

1:26.210 FASTEST LAP (2017)

1:23.496

FASTEST QUALIFYING (2016)

15™ AVERAGE QUALIFYING

13TH **AVERAGE FINISH**